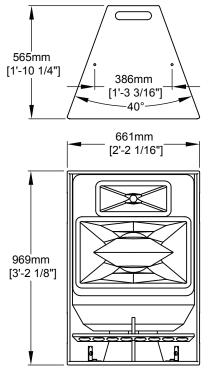
## EVO6E

The Evolution 6E is a high intensity loudspeaker combining horn-loaded 15" mid-bass, 10" Funktion One signature mid-range and a 1.4" compression driver into a very compact enclosure offering class leading efficiency and performance. The Evo 6E has 50° nominal horizontal dispersion and physically arrays at 40°; two wide giving smooth coverage over 90°.

Perfect for all applications and genres of music, Evolution 6E systems offer state-of-the-art Funktion One sound quality. We recommend their use with F121, F221 or BR221 bass enclosures.





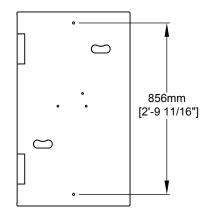
## Features:

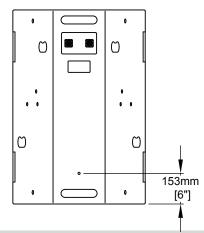
- · Fully horn loaded for high efficiency
- · Three-way
- · Funktion One designed drivers
- · Low weight Neodymium magnets throughout
- · Fitted with M10 flypoints
- · Optional Wheelboard (coming soon)
- · Optional sturdy grille for discrete appearance
- · Evo6EH and Evo6SH mid-high versions also available (coming soon)

Driver	Operating	Sensitivity	Power	Nominal
	Band*	(1W at 1m)	(rms**)	Impedance
15"	50/80 - 200Hz	103dB	400W	8Ω
10"	200 - 4kHz	108dB	250W	16Ω
1.4"	4kHz - up	109dB	75W	16Ω
*Places check website for latest crossover settings				

\*Please check website for latest crossover settings

Frequency Response ±3dB: 55Hz - 20kHz
Weight (without wheelboard): 57kg (126lbs)
Nominal Dispersion: 50° Horizontal x 25° Vertical
Connectors: 2 x Speakon NL8
or EP6 option





<sup>\*\*</sup>AES rated